

Order code: INEO6000BBB

Controller for parallel hybrid applications

Product description

InteliNeo 6000 is a controller for managing and optimizing ongrid and off-grid hybrid microgrid systems. The controller features real-time monitoring capabilities to balance power supply and demand and make real-time decisions for optimal energy management.

Key Benefits

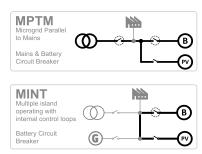
- Single controller for renewables power sources and battery energy storage system
- Native microgrid applications for on & off-grid systems with renewable energy and storage
- Onboard Modbus Master for RTU/TCP support of up to 16 devices with extended device support via InteliGateway 300
- Hot-Swap* controller for system resilience and reduced downtime in case of fault (in primary controller)
- Controller data encryption to protect prevent unauthorised views of controller configuration

Key Features

- Supports black start of grid-forming battery storage systems
- New CAN FD enabling cooperation with up to 64 additional gen-sets/mains/tie controllers
- Import/Export to utility mains by load sharing or curtailment of renewables and storage
- Compatible load/VAr sharing and power management with other ComAp solutions
- Balance mode optimises use of energy by prioritising renewables before gensets/mains
- CAN bus redundancy ensuring that a redundant CAN line be created and take over in case of CAN failure*
 InteliNeo 6000 1.5.0 Datasheet
 Related HW ver: 1.0.0

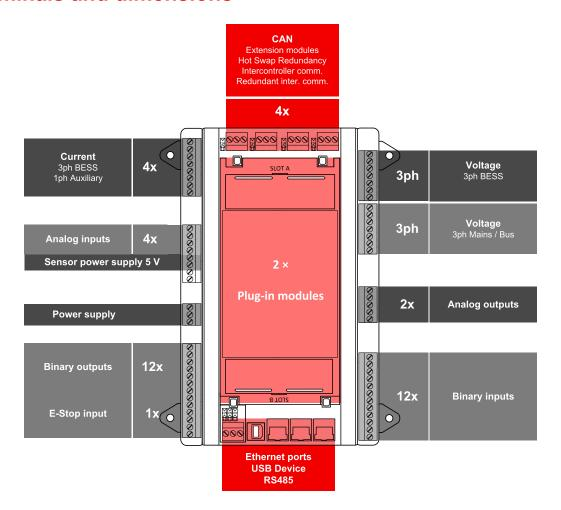
- Built-in PLC interpreter via ComAp's free PLC Editor with new logic blocks for microgrid applications
- Keeping your business and data as safe as possible with controller designed to the ISA 62443 level 2 - level 3 security requirements
- Controller data encryption and User-defined protections to protect prevent unauthorised views of PLC Editor and setpoints on top of default protection
- AirGate 2.0 for easy connection to your equipment remotely without worrying about your asset's IP address
- Remote control and monitoring of your microgrid with WebSupervisor, our cloud-based fleet management tool

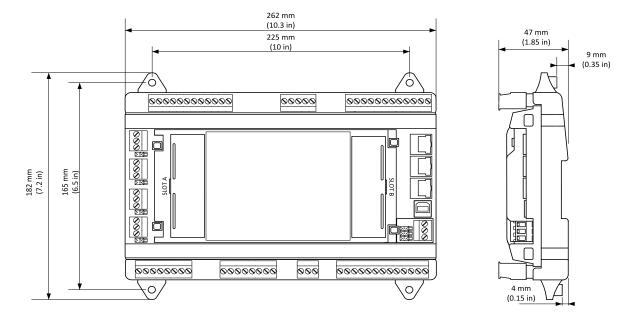
Application overview



^{*}Features available with software key

Terminals and dimensions





InteliNeo 6000 1.5.0 Datasheet

Technical data ⚠⚠

Power supply

Power supply range	8-36 V DC
Power consumption	16 W
RTC battery	Replaceable, type CR1632 3V
Fusing power	8 A
Consumption	2.5 A Controller + 10 x 0.5 A BOUTs @ 8 V
Fusing E-STOP	1 A
Max. Heat Dissipation	16 W

Operating conditions

Operating temperature	-40 °C to +70 °C
Storage temperature	-40 °C to +80 °C
	25/55°C, 48hours,95 % non-
Operating humidity (norm	condensing
60068-2-30)	(EN 60068-2-30)
Protection degree	IP20
.	5-25 Hz, ± 1.6 mm
Vibration	25-100 Hz, a = 4 g
Shocks	a = 500 m/s ²
Surrounding air temperature rating 70 °C.	
Suitable for pollution degree 2.	

AC Current measurement

Measurement inputs	3ph BESS current 1ph Mains current (Auxiliary current)
Measurement range	1A/5A
Maximum continuous current	2 A / 10 A
Allowed overload	18 A for 15 sec.
Accuracy	±3 mA / ±15 mA for 0.0 to 0.4 A / 0.0 to 2.0 A0.75 % of value for 0.4 to 1.0 A / 2.0 to 5.0 A
Frequency range	40-70 Hz (accuracy 0.002 %)
Input impedance	$0.68~M\Omega$ ph-ph , $0.34~M\Omega$ ph-n

AC Voltage measurement

Measurement inputs	3ph-n BESS voltage 3ph-n Mains voltage
	115 V ph-N / 200 V ph-ph
	suitable also for VTs output
Measurement range	231 V ph-N / 400 V ph-ph
	UL, cUL: 346 V ph-N / 600 V ph-ph
Linear measurement and protection range (maximal voltage)	433 V ph-N / 750 V ph-ph
Accuracy	0.25 %
Frequency range	40-70 Hz (accuracy 0.002 %)
Input impedance	$0.72~\text{M}\Omega$ ph-ph , $0.36~\text{M}\Omega$ ph-n
Upper-harmonics filtering	Active Low-Pass filter, Cutoff frequency 3100Hz (-3bB)
Measurement category CAT III, overvoltage category III	

E-Stop

Dedicated terminal for safe Emergency Stop input.
Physically disconnects BO 1 & BO 2 from power supply.

Binary inputs

Number	12, non-isolated
Close/Open indication	0-2 V DC close contact 6-36 V DC open contact
Configurable	Pull-up / Pull-down
Pulse input	Bin 9 and 10 max. 50 Hz

Binary outputs

Number	12, non-isolated
Max. current	0.5 A
Switching to	Positive supply terminal

Analog inputs

Number	4, switchable (R/U/I)
Range	R = 0-10000 Ω; U = 0-10 V; I = 0-20 mA
	R: 2 % from value for 0-250 Ω
	R: 4% from value for 250-2500 Ω
Accuracy	R: 6 % from value for 5000-10000 Ω
	U: 1% from value ±100 mV
	I: 1% from value ±200 uA

Analog output 1

Protection	Reinforced isolation
Туре	Switchable: U ±10 V, I ±20 mA, PWM: 0 V/5 V
Accuracy	U: 1 % from value ±100 mV
	I: 1 % from value ±200 uA

Analog output 2

Protection	Basic isolation
Туре	Switchable: U ±10 V, I ±20 mA, PWM: 0 V/5 V
	U: 1 % from value ±100 mV
Accuracy	I: 1 % from value ±200 uA

Communications

USB Device	Basic isolation, USB type B
RS 485	Basic isolation
ETH1 ETH2 ETH3	10/100 Mbit
CAN 1A CAN 2A CAN 1B CAN 2B	Basic isolation, 1000/250/50 kbps , nominal impedance 120 Ω

Weight

Controller	750 g
Package	920 g

Controller handles 300 million records into the History, which represents roughly 1 record per second during 9,5 years. Shall be the History recording faster, the controller lifetime will become smaller.

InteliNeo 6000 1.5.0 Datasheet

Available simulator

Product	Order code
InteliNeo6000 StarterKit	SM1INEO6BAB

Available external displays

Product	Description	Order code
InteliVision 5.2	5" TFT external display with 800x480 px resolution	RD2IV5BXBAA
InteliVision 10Touch	10.1" Touchscreen display uni with 1280 x 800 px resolution	RD1IV10TBPF
InteliVision 13Touch	13.3" Marine certified display unit with 1920 × 1080 px resolution	RD1IV13TBME
InteliVision 18	18.5" Touchscreen display unit with 1366 × 768 px resolution	RD31840PBIE

Available CAN modules

Product	Description	Order code
Inteli AIN8	8 Analog Input Channels and 1 RPM/Impulse Input Module	<u>I-AIN8</u>
Inteli AIN8TC	8 Analog Input Channels for termocouples measurement	I-AIN8TC
Inteli AIO9/1	4 Analog Inputs for differential voltage measurement, 4 Analog Input equipment channels, 1 Analog Input for resistance measurement and 1 Analog Output	<u>I-AIO9/1</u>
Inteli IO8/8	16 Configurable Binary Inputs/Outputs and Analog Outputs Module	<u>I-IO8/8</u>
IGL-RA15	Remote Annunciator w/ 15 programmable LEDs	EM2IGLRABAA
IGS-PTM	4 Analog Inputs, 1 Analog Output, 8 Binary Inputs and 8 Binary Outputs	IGS-PTM
I-AOUT8	8 configurable analog outputs	I-AOUT8
IS-AIN8	8 configurable analog inputs	IS-AIN8
IS-BIN16/8	16 galvanically separated inputs, 8 binary outputs, 2 pulse inputs	IS-BIN16/8
InteliFieldbus Gateway	Modbus TCP/RTU Communication gateway	CM1IFGATBBB
I-CR	CAN Repeater Module, compatible when using 32C/8C CAN Intercontroller Comm Mode	<u>I-CR</u>
InteliGateway 300	Communication gateway with configurable interfaces between Modbus TCP/RTU, ComAp CAN, WebSupervisor and InteliScada protocols allowing user-defined interconnection of all attached devices	CM2GW300BAB

Functions and protections

Support of functions and protections as defined by ANSI (American National Standards Institute):

Description	ANSI code	Description	ANSI code	Description	ANSI code
Master unit	1	Master sequence device	34	Power factor	55
Stopping device	5	Undercurrent	37	Overvoltage	59
Multi-function device	11	Unit sequence starting	44	Alarm relay *	74
Speed and frequency matching device	15	Current unbalance	46	Vector shift	78
Data communications device	16EFT 16SC	Voltage unbalance	47	Reclosing relay	79
Starting-to-running transition contractor	19	Incomplete sequence relay	48	Overfrequency	81H
Synchronizing-check	25	Temperature monitoring	49T	Underfrequency	81U
Thermal relay	26	Overcurrent	50/50TD	ROCOF	81R
Undervoltage	27	Earth fault current	50N+64	Auto selective control/transfer	83





E-mail: info@comap-control.com Web: www.comap-control.com

Annunciator	30	Overcurrent IDMT	51	Regulating device	90
Overload	32	Earth fault current IDMT	51+64		
Load shedding	32P	AC circuit breaker	52		

^{*} extension module IGL-RA15 required

Certifications and standards

> EN 61000-6-2 > EN 61000-6-4 > EN 61010-1	 EN 60068-2-1 (-40 °C/16 h) EN 60068-2-2 (70 °C/16 h) EN 60068-2-6 (2÷25 Hz /±1,6 mm; 25÷100 Hz /4,0 	> UL6200* > UKCA CE UK
> EN 60255-1 > EN 60529 (IP20)	g) EN 60068-2-27 (a=500 m/s ² ; T=6 ms) EN 60068-2-30 (25/55 °C, RH 95%, 48 h)	C UL US

^{*} ULC 6200:2019 Certified (see the NFL File for the FW version with the Witness test if it is required by the certification of the end product)

Grid codes

European Requirements for Generators, 2016/631

American IEEE 1547
 UK ENA EREC G99
 EN50549-1
 EN50549-2

List of SW Key Features

SW Key Feature	Order Code	
CAN bus redundancy	SKREDCAN201	
Hot Swap Redundancy	SKHOTSWAP01	



